


Short Stroke Transducer potentiometric 10 mm up to 150 mm

Series T / TS Series TR / TRS



Compact transducer with proven conductive-plastic technology.

The model with push rod and ball coupling enables a backlashand lateral force-free operation even with parallel and angular displacement of transducer and measuring direction. Characteristic for the robust design is the double-sided support of the actuating rod. For the spring-loaded type, this bearing allows high lateral forces on the tip of the rod which may occur during scanning of cams or wedge plates.

The connection of these potentiometric series is done at a high impedance voltage input or via signal conditioner.



Special features

- Extremely compact design 18 x 18 mm
- Long life up to 100 million movements
- Outstanding linearity up to ±0.075 %
- Repeatability to ±0.002 mm
- Models with push rod or spring-loaded with internal return spring
- Actuating shaft with double-sided support
- Compatible to standard probe tips
- Insensitive to shock and vibration
- Optionally cable or plug connection
- Special ball-coupling eliminates lateral forces
- High operational speeds up to 10 m/s
- Low temperature coefficient < 20 ppm/K
- Series TE1 with integrated signal processing for normalized outputs current or voltage in same design see separate data sheet
- Inductive series LS1 in same design see separate data sheet

Applications

- Measuring / control technology
- Manufacturing Engineering Woodwork machines Riveting machines Packaging machines Welding machines
- Assembly / Test devices
- Medical appliances
- Building technology



Contents

Mechanical data	3
Dimension drawing	4
Technical data	5
Ordering specifications	6
Accessories	
M16 connector system	7
Sensor mounting	9
Signal processing	9



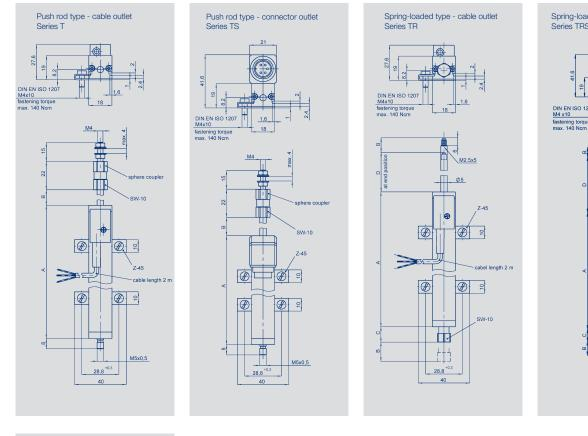
Mechanical Data

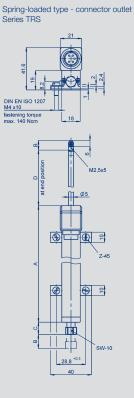
Description							
Housing		aluminum AIMgS	i. anodized				
Mounting			s 2 x Z-45 and 4 x c	vlinder screw M4x10) (included in delivery)	
Actuating rod				,		/	
			stainless steel AISI 303, 1.4305 spring-loaded type: with anti-twist safeguard, internal thread M2.5x6				
Ball coupling for push rod type			h spring pressure on				
Probe tip for spring-loaded type			th external thread M2			cluded in delivery)	
Bearings		double-sided DU				loiddod i'r doiryory)	
Resistance element		conductive-plasti	0 0				
				tomor domood			
Wiper		precious metai m	ulti-finger wiper, elas	aomer damped			
Electrical connections Series T / TR		3-nole cable PV	C insulated, 0.14 mm	n² (AWG 26) shielde	d 2 m lenath		
Series TS / TRS			M16x0.75 (IEC 130-9				
Mechanical Data				-,,			
Maximum permitted torque for mounting screws		140					Ncm
Push rod type		T/TS-0025	T/TS-0050	T/TS-0075	T/TS-0100	T/TS-0150	
Housing (dimension A)		63	88	113	138	188	+1 mm
Mechanical stroke (dimension B)		30	55	80	105	155	±1.5 mm
Maximum operational speed		10		00	105	100	±1.5 m/s
		10					11/5
Weight with cable		140	160	170	190	220	9
with connector		86	107	132	150	190	g g
Weight of shaft with coupling and wiper		35	43	52	58	74	g
Operating force (horizontally)		≤ 0.30	-10	02			N
Max. displacements of ball coupling			fset, ±2.5° angular o	ffeet			IN .
		±1 mm parallel of	iset, ±2.5 angular 0	IISEL			
Spring-loaded type	TR-0010	TR/TRS-0025	TR/TRS-0050	TR/TRS-0075	TR/TRS-0100		
Housing (dimension A)	48	63	94.4	134.4	166		+1 mm
Mechanical stroke (dimension B)	15	30	55	80	105		±1.5 mm
Flange nut SW-10 (dimension C)	7	12	12	12	12		mm
Excess length of push rod in end position (dimension D)	6	32	32	32	32		mm
Weight	0	02	02	02	02		
with cable	80	120	150	180	200		g
with connector		74	100	128	150		g
Weight of shaft with wiper	18	25	36	48	57		g
Operating force extended (horizontally)	≤ 3.5	≤ 2.5	≤ 2.5	≤ 2.5	≤ 2.5		N
Operating force retracted (horizontally)	≤ 5.0	≤ 5.0	≤ 5.0	≤ 5.0	≤ 5.0		N
Operating force to end stop	max. 5						N
Operating frequency (maximum) *	20	18	14	11	10		Hz
Environmental Data							
Operating temperature	-30 +100						°C
Operating humidity range	0 95 (no conde	ensation)					% R.H.
Vibration (IEC 60068-2-6)	5 2000						Hz
. /	Amax = 0.75						mm
	amax = 20						g
Shock (IEC 60068-2-27)	50						g
	11						ms
Life	> 100x10 ⁶						movem.
Protection class (DIN EN 60529)	IP40						

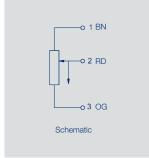
*) Data refer to critical application "probe tip upwards"



Dimension drawing







CAD data see www.novotechnik.de/en/download/cad-data/



Technical data

TR-0010	T/TS-0025 TR/TRS-0025	T/TS-0050 TR/TRS-0050	T/TS-0075 TR/TRS-0075	T/TS-0100 TR/TRS-0100	T/TS-0150	
10	25	50	75	100	150	mm
12	27	52	77	102	152	mm
1	1	5	5	5	5	kΩ
20						±%
≤ 0.25	0.2	0.15	0.1	0.075	0.075	±%
≤ 0.002						±mm
≤ 1						μA
10						mA
24	42	42	42	42	42	V
typ. 5						ppm/K
≥ 10						MΩ
≤ 100						μΑ
	$ \begin{array}{r} 10 \\ 12 \\ 1 \\ 20 \\ ≤ 0.25 \\ ≤ 0.002 \\ ≤ 1 \\ 10 \\ 24 \\ typ. 5 \\ ≥ 10 \\ \end{array} $	TR-0010 TR/TRS-0025 10 25 12 27 1 1 20	TR-0010 TR/TRS-0025 TR/TRS-0050 10 25 50 12 27 52 1 1 5 20	TR-0010 TR/TRS-0025 TR/TRS-0050 TR/TRS-0075 10 25 50 75 12 27 52 77 1 1 5 5 20	TR-0010TR/TRS-0025TR/TRS-0050TR/TRS-0075TR/TRS-010010255075100122752771021155520≤ 0.250.20.150.10.075≤ 0.002≤ 1102442424242typ. 5≥ 10	TR-0010TR/TRS-0025TR/TRS-0050TR/TRS-0075TR/TRS-01001025507510015012275277102152115555201000.075<0.25

Important

All values specified in this data sheet for linearity, lifetime and temperature coefficient are only valid for a sensor used as a voltage divider with virtually no load applied to the wiper (le $\leq 1 \mu$ A).



Ordering Specifications

Ordering specifications				
Push rod type	P/N			
T-0025	023202			
TS-0025	023232			
T-0050	023203			
TS-0050	023233			
T-0075	023204			
TS-0075	023234			
T-0100	023205			
TS-0100	023235			
T-0150	023206			
TS-0150	023236			

Available on request				
Push rod type	P/N	independent linearity		
T-0025-1	023207	±0.1 %		
TS-0025-1	023237	±0.1 %		
T-0050-1	023208	±0.1 %		
TS-0050-1	023238	±0.1 %		
T-0050-05	023209	±0.05 %		
TS-0050-05	023239	±0.05 %		
T-0075-05	023213	±0.05 %		
TS-0075-05	023243	±0.05 %		
T-0100-05	023214	±0.05 %		
TS-0100-05	023244	±0.05 %		
T-0150-05	023215	±0.05 %		
TS-0150-05	023245	±0.05 %		

Spring-loaded type

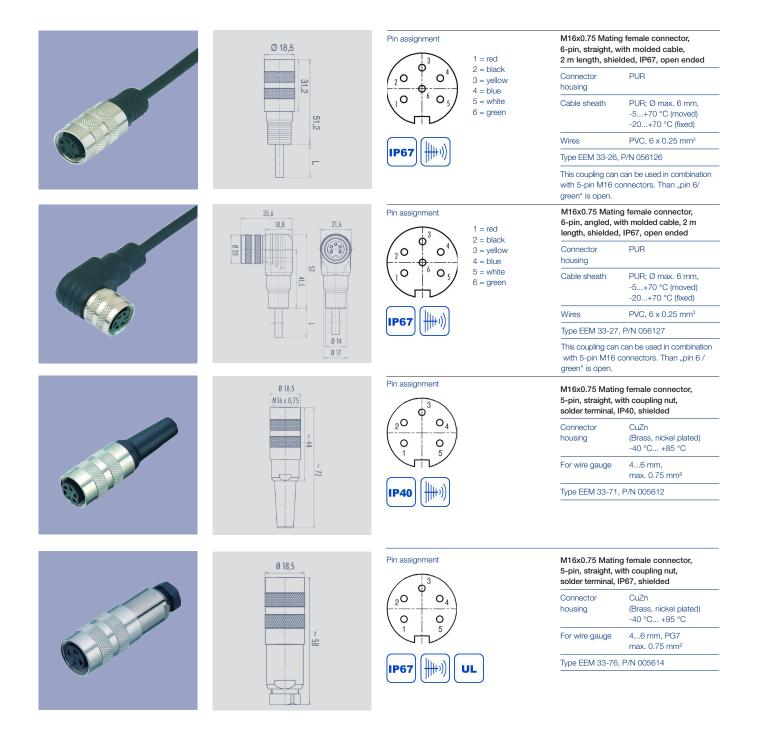
Spring-loaded type		
TR-0010	023260	
TR-0025 TRS-0025	023261 023271	
TR-0050 TRS-0050	023262 023272	
TR-0075 TRS-0075	023263 023273	
TR-0100 TRS-0100	023264 023274	

Spring-loaded type

TR-0025-1	023265	±0.1 %	
TRS-0025-1	023275	±0.1 %	
TR-0050-1	023266	±0.1 %	
TRS-0050-1	023276	±0.1 %	
TR-0050-05	023267	±0.05 %	
TRS-0050-05	023277	±0.05 %	
TR-0075-05	023268	±0.05 %	
TRS-0075-05	023278	±0.05 %	
TR-0100-05	023269	±0.05 %	
TRS-0100-05	023279	±0.05 %	

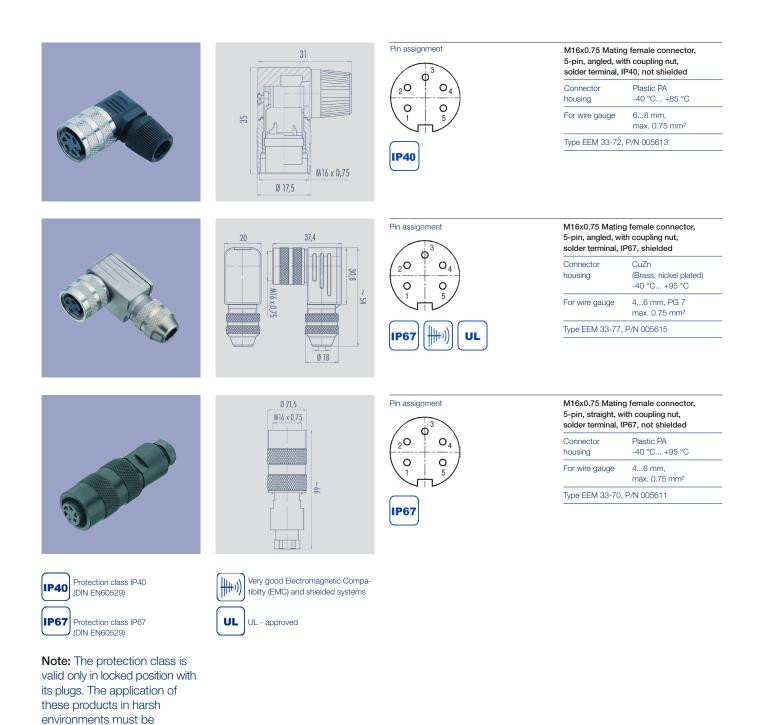


Accessories Connector system M16





Accessories Connector system M16




Page 8

checked in particular cases.



Accessories Sensor mounting Signal processing






Novotechnik U.S., Inc. 155 Northboro Road

Southborough, MA 01772 Phone 508 485 2244 Fax 508 485 2430 info@novotechnik.com www.novotechnik.com

© 05/2017 Printed in Germany



The specifications contained in our datasheets are intended solely for informational purposes. The documented specification values are based on ideal operational and environmental conditions and can vary significantly depending on the actual customer application. Using our products at or close to one or more of the specified performance ranges can lead to limitations regarding other performance parameters. It is therefore necessary that the end user verifies relevant performance parameters in the intended application. We reserve the right to change product specifications without notice.